MW02 DIVERTER MIXER

melr.



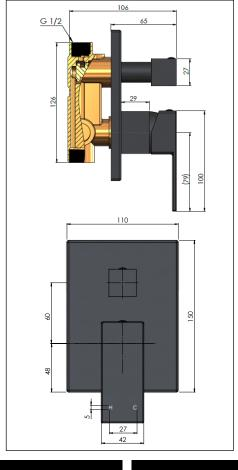
FEATURES

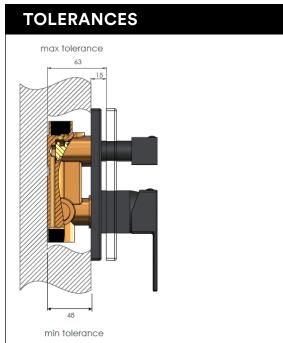
- Refer to the Meir website for warranty terms & conditions.
- · In-built diverter switch
- Flow rate 18L p/m
- European components and cartridge
- · Reinforced rubber seal and lining
- · Solid brass construction
- Box Weight 2.1 Kg

CARE

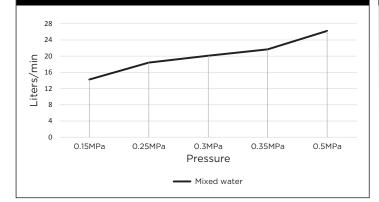
- Do not install tapware using any form of acetone silicones.
- Do not apply physical items (such as tools)directlytoproduct.
- Never use house-hold or commercial detergents, citrus based cleaners, or abrasive cleaners.
- Clean using a mild washing soap solution rinsed, and dry with a soft cloth.
- Check for any product defects before installation.
- Refer to the installation manual for correct installation.

SPECIFICATIONS





FLOW RATE GRAPH



CREDENTIALS

• WaterMark AS/NZS 3718WMKA25013

