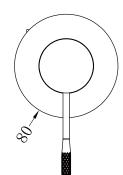
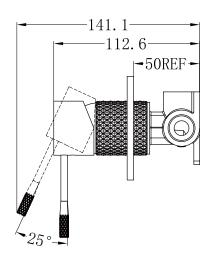
Nero

Opal Shower Mixer









SPECIFICATION

PRODUCT CODE YSW2519-09

WELS RATING N/A

WATERMARK LICENSE WM-060073

TEMPERATURE RATING Min 1°C - Max 75°C

PERSSURE RATING Min 150KPa-Max 500Kpa

AVAILABLE FINISH



GRAPHITE

NR251909GR

1

BRUSHED NICKEL

NR251909BN



BRUSHED BRONZE
NR251909BZ



BRUSHED GOLD NR251909BG

MAINTENANCE AND CARE

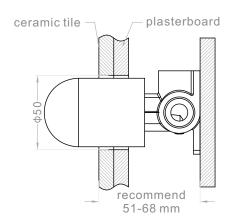
All surfaces should be cleaned with mild liquid detergent or soap and water. Do not use cream cleaners or citrus based cleaning products, as they are abrasive. Use of unsuitable cleaning agents may damage the surface. Any damage caused in this way will not be covered by warranty

PACKING INCLUDES

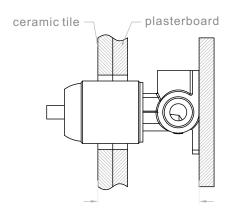
- -1x mixer body
- -1x handle
- -1x plate
- -1x accessories pouch



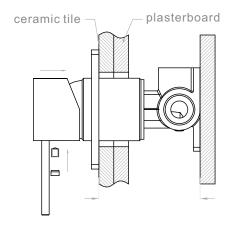
Installation Instruction



- 1. Fix body on noggin and ensure installation depth is 51-68mm from noggin to ceramic tile.
- 2. Connect cold water hose and hot water hose and test for leakage.
- 3.Install plasterboard and ceramic tile after drilling a $\phi 50$ hole according to above picture.



4. Remove the plastic sleeve of body.



5.Install plate and handle.